Article ID: 1001 246X(2008) 06-0744 05

# Neutron Yields, Energy Spectrum and Angular Distribution of $D(d, n)^3$ He Reaction in a Thick Target Neutron Source

YAO Zeen<sup>1</sup>, DU Hongxin<sup>1</sup>, TAN Xinjian, ZHANG Yu<sup>1</sup>, Tooru Kobayashi<sup>2</sup>, Gerard Bengua<sup>2</sup>

School & Nudear Science and Technology, Lanzhou University, Lanzhou 730000, China;
 Research Reactor Institute, Kyoto University, Osaka 590–0494, Japan)

**Abstract:** A mathematical model and a program are developed to calculate neutron yields, energy spectrum and angular distribution of  $D(d, n)^{3}$ He reaction in a thick deuterium titanium (TiD<sub>x</sub>) target as incident deuteron energy lower than 1.0 MeV.  $D(d, n)^{3}$ He reaction cross section from nuclear data tables and stopping power derived with SRIM 2003 code are adopted in the calculatoin of neutron production of an accelerator based  $D(d, n)^{3}$ He reaction neutron source. Integrated neutron yields, neutron energy spectrums and angular distribution are obtained.

**Key words**:  $D(d, n)^{3}$ He reaction; thick TiDx target; neutron yields; neutron energy spectrum; neutron angular distribution **CLC number**: 0571. 52 **Document code**: A

## **0** Introduction

Accelerator-based D(d, n)<sup>3</sup> He (D·D) and T(d, n)<sup>4</sup>He (D·T) fusion reaction neutron sources are widely used in many fields including basic nuclear data measurements, irradiation effect researches of fusion reactor materials and electronic materials, neutron activation analysis, and neutron cancer therapy<sup>[1]</sup>. Although neutron yield from D·T reaction is approximately two orders of magnitude larger than that from D·D reaction, applications of D·T neutron generator are restricted due to cost and safety concerns regarding tritium and short target lifetime. In recent years, compact neutron generators based on D·D reaction are widely investigated due to advantage of long target lifetime and manageability. For instance, a compact coaxial D·D neutron generator with neutron yield of  $1.2 \times 10^{12}$  n• s<sup>-1</sup> for boron neutron capture therapy (BNCT) was successfully developed at Lawrence Berkeley National Laboratory (LBNL)<sup>[2]</sup> and Torino University<sup>[3]</sup>. A project on intensity neutron generator based on D·D neutron output higher than  $1 \times 10^{11}$  n• s<sup>-1</sup>. Characteristics of D·D neutron source with thick target are studied for accurate design of beam shaping assembly (BSA) in various applications.

In previous investigations concerning beam shaping assembly (BSA) D-D neutron source was generally assumed generating isotropically 2 45 MeV monor energetic neutrons<sup>[3, 5]</sup>. In fact, D-D neutron source produce in a thick target has distinct angular distribution and intrinsic neutron energy spectrum. For accurate design of BSA, an improved D-D neutron source model based on neutron energy spectrum

© 1994-2010 China Academic Journal Electronic Publishing House. All rights reserved. http://www.cnki.net

**Received date**: 2007–07–03; **Revised date**: 2007–09–20

Foundation item: Supported by Natural Science Foundation of Gansu Province of China(ZS001- A25- 005- Z) and State Economic and Trade Commission of China (96KB- 474)

Biography: Yao Zeen (1966-), male, Gansu Province, professor, PhD, engaged in neutron physics and neutron technology application

and angular distribution is required. Moreover, neutron energy spectrum and angular distribution are important for basic nuclear data measurements (such as in neutron integrate experiments).

Though experimental measurement is straight forward, neutron energy spectrums in all directions and neutron angular distributions are an arduous work. Neutron energy spectrums in some special emission directions from a D-D reaction neutron source are measured in laboratories. In this study, a mathematical model and a program computing yields, energy spectrum and angular distribution of neutrons generated by D-D reaction in a thick deuterium titanium  $(TiD_x)$  target are developed. Neutron spectrum in any emission direction is simulated. Integrated and differential neutron yields, neutron energy spectrums and angular distribution are presented.

### 1 Methods

In a D D neutron source with a thick target, integrated and differential neutron yields  $Y(E_{\rm dl})$  and  $\frac{\mathrm{d}Y}{\mathrm{d}\Omega}(\theta, E_{\rm dl})$  are derived as

$$Y(E_{\rm dI}) = \int_{E_{\rm dI}}^{0} I_0 N_{\rm d} \sigma(E_{\rm d}) \frac{1}{S(E_{\rm d})} dE_{\rm d}, \qquad (1)$$

$$\frac{\mathrm{d}Y}{\mathrm{d}\Omega}(\theta, E_{\mathrm{dI}}) = \int_{E_{\mathrm{dI}}}^{0} I_0 N_{\mathrm{d}} \sigma(\theta, E_{\mathrm{d}}) \frac{1}{S(E_{\mathrm{d}})} \mathrm{d}E_{\mathrm{d}}, \qquad (2)$$

where  $\theta$  is the neutron emission angle,  $E_{dI}$  the incident deuteron energy,  $I_0$  the intensity of incident deuteron ion beam,  $N_d$  the atomic density of deuterium in target.  $\sigma(E_d)$  and  $\sigma(\theta, E_d)$  are integrated and differential cross sections of the D(d, n) <sup>3</sup>He reaction, respectively.  $E_d$  is deuteron energy in the target.  $S(E_d)$  is stopping power of deuteron in the target. Energy of neutron produced is computed with the following *Q*-value equation<sup>[6]</sup>

$$E_{n}(\theta, E_{d}) = \left\{ \frac{\sqrt{2E_{d}}}{4} \cos\theta + \left[ \left( \frac{1}{4} + \frac{1}{8} \cos^{2}\theta \right) E_{d} + \frac{3}{4}Q \right]^{\frac{1}{2}} \right\}^{2}, \quad (3)$$

where Q is the Q-value of D(d, n) <sup>3</sup>He reaction.

In order to calculate neutron yields, a thick target is divided into thin layers. Integrated neutron yield  $\left(\frac{\mathrm{d} Y_j}{\mathrm{d} \Omega}\right)$  in each layer are given by

$$\Delta Y_j(E_{d,j}) = I_0 N_d \sigma(E_{d,j}) \frac{1}{S(E_{d,j})} \bullet \Delta E_{d,j}, \qquad (4)$$

$$\frac{\mathrm{d} Y_{j}}{\mathrm{d} \Omega}(\theta, E_{\mathrm{d},j}) = I_{0} N_{\mathrm{d}} \sigma(\theta, E_{\mathrm{d},j}) \frac{1}{S(E_{\mathrm{d},j})} \bullet \Delta E_{\mathrm{d},j}, \qquad (5)$$

respectively. Where j is index of the layer,  $E_{d,j}$  the deuteron energy impinging in the j-th layer,  $\Delta E_{d,j}$  the energy loss of deuteron ion in the j-th layer. Total integrated neutron yields of a thick target are obtained as

$$Y(E_{\rm dI}) = \sum_{j} \Delta Y_{j}(E_{\rm d,j}). \qquad (6)$$

In the *j*-th layer  $E_{d,j}$  may be approximated as deuteron ion energy before penetrating through. If  $\odot$  1994-2010 China Academic Journal Electronic Publishing House. All rights reserved. http://www.cnki.net

 $E_{d,0} = E_{dI}$  and  $\Delta E_{d,0} = 0$ ,  $E_{d,i}$  and  $\Delta E_{d,i}$  are computed by

$$E_{d,j} = E_{d,j-1} - \Delta E_{d,j-1}, \qquad (7)$$

$$\Delta E_{d,j-1} = S(E_{d,j-1}) \bullet \Delta x_{j-1}.$$
(8)

 $\Delta x_{j-1}$  is thickness of the (j-1)-th layer. Energy of neutrons produced in the *j*-th layer  $E_{n,j}$  is related to deuteron energy  $E_{d,j}$  and neutron emission angle  $\theta$  as in Eq. (3).

Differential yields and energies of neutrons produced in each layer are computed with Eqs. (3), (5), (7), (8). The calculation procedure terminates as  $E_{d,j} \leq 0$   $dY_j/d\Omega$  is obtained as a function of  $E_{n,j}$  and  $\theta$ . Total differential neutron yield in each emission direction (neutron angular distribution) is computed as

$$\frac{\mathrm{d}Y}{\mathrm{d}\Omega}(\theta) = \sum_{j} \frac{\mathrm{d}Y_{j}}{\mathrm{d}\Omega}(\theta, E_{\mathrm{d},j}) .$$
(9)

And neutron angular yield is obtained.

If  $E_{n,j}(\theta)$  and  $E_{n,j+1}(\theta)$  are energy of neutron produced in the *j*-th layer and (j + 1)-th layer, energy difference of neutron is

$$\Delta E_{n,j}(\theta) = | E_{n,j}(\theta) - E_{n,j+1}(\theta) |.$$
(10)

Then, energy spectrum parameter in  $\Delta E_{n,j}(\theta)$  energy interval is given by

$$\frac{\mathrm{d}Y_j}{\mathrm{d}\,\Omega\mathrm{d}E_{\mathrm{n}}}(\theta, E_{\mathrm{n},j}) = \frac{\frac{\mathrm{d}Y_j}{\mathrm{d}\,\Omega}(\theta, E_{\mathrm{d},j})}{\Delta E_{\mathrm{n},j}},\tag{11}$$

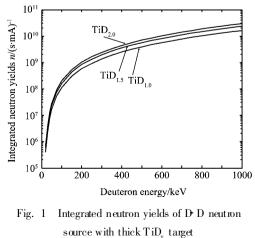
where  $dY_{n,j}/d\Omega$  is total differential neutron yield in  $\Delta E_{n,j}(\theta)$  energy interval.

#### 2 Result and discussion

Neutron production with a thick  $TiD_x$  target is studied. It is assumed that the atomic ratio of deuterium to titanium in the  $TiD_x$  target is 1.0, 1.5 or 2.0 and homogenous in the target<sup>[7.8]</sup>. The number of incident deuteron in the target is constant within a deuteron mean path. Integrated and differential cross sections of D(d, n)<sup>3</sup>He reaction are recommended by Liskien et al.<sup>[9]</sup> The stopping power is calculated with SRIM- 2003 code<sup>[10]</sup>. A program is developed to compute yields, energy spectrum and angular distribution of neutrons generated by D(d,

n)<sup>3</sup>He reaction in a thick  $TiD_x$  target with incident deuteron energies  $\leq 1.0 \text{ MeV}$ .

Figure 1 shows integrated neutron yields of a thick TiDx target with atomic ratio of deuterium to titanium of 1.0, 1.5 and 2.0. Examples on neutron energy spectrum with 150 keV, 400 keV and 1000 keV incident deuteron are shown in Figs. 2(a), (b) and (c), respectively. Figure 2 provides neutron spectrums from 0° to 180° with 5° intervals for a thick TiD with atomic ratio of deuterium to titanium of 1.5. Neutron angular distribution of a D-D neutron source is shown in Fig. 3



neutron source is shown in Fig. 3. 1994-2010 China Academic Journal Electronic Publishing House. All rights reserved. http://www.cnki.net

746

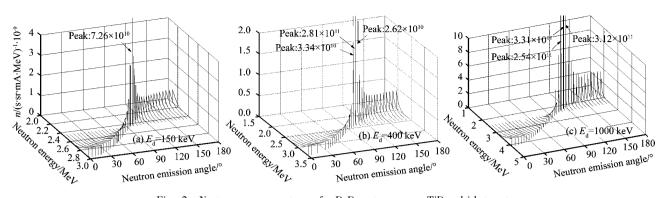


Fig. 2 Neutron energy spectrum of a D D neutron source TiD<sub>1.5</sub> thick target at incident deuteron energies 150 keV, 400 keV, 1 000 keV

Deviation of calculation depends on thin target approximate method, cross section and stopping power Errors produced by thin target approximate data. method is small as thickness of layer is thin enough. Error of recommended cross section data are averagely lower than 5%. Uncertainty of calculated neutron yields mainly results from stopping power of deuteron in  $TiD_x$ target. In the investigation, stopping power calculated by SRIM-2003 are used because experimental and recommended data of stopping power of deuteron in  $TiD_x$  target are not enough. It was found that stopping SRIM-2003 power bv is averagely about 18.8keV/micron larger than experimental result by

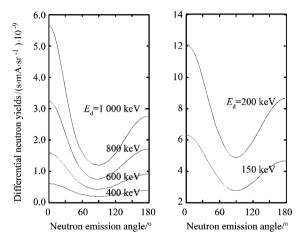


Fig. 3 Neutron angular distributions of a D D neutron source with TiD<sub>1.5</sub> thick target

Malbrough et al<sup>[11]</sup>. If Malbrough's results of the stopping power are regarded as a benchmark, yields obtained by stopping power calculated with SRIM-2003 are on the low side. Relative deviation of neutron yields is about 15%. Relative deviations of neutron energy spectrum and angular distribution are less than 15% because they are relative distribution of differential neutron yields.

Acknowledgement: This work was finished by the corresponding author as a visiting scholar at Research Reactor Institute of Kyoto University, Japan. The authors would like to express gratitude to China Scholarship Council (CSC) for the State Scholarship Funds, and to Ministry of Education, Culture, Sports, Science and Technology (MEXT) of Japan for providing assistance in the research funds.

#### [参考文献]

- [1] Su Tongling. Intense neutorn generator and application[J]. Nuclear Techniques, 1989, 12(8–9): 553–556.
- [2] Reijonen J, Gicquel F, Hahto S. K, et al. D D neutron generator development at LBNL[J]. Applied Radiation and Isotopes, 2005, 63: 757-763.
- [3] Durisil E, Zanin A, Palamaral F, et al. In phantom figures of merit for an epithermal beam produced by a D D compact[C] // Proceeding of 12<sup>th</sup> International Congress on Neutron Capture Therapy, Takamatsu, Japan, 2006: 520-523.
- [4] Yao Zeen, Su Tongling, Cheng Shangwen, et al. Design status of an intense 14MeV neutron source for cancer therapy [J]. Nucl Instru and Meth, 2002, A 490 (3): 566–572.
- [5] Koivunoro H, Bleuel D L, Nastasi U. BNCT dose distribution in liver with epithemal, D D and D T fusion based neutron beams[J]. Applied Radiation and Isotopes, 2004, 61: 853 – 859.
- [6] 1994-2010 China Academic Journal Electronic Publishing Flouse. All rights reserved. http://www.cnki.net

- [7] Davis J C, Anderson J D. Tritium depth profiling by neutron time of flight [J]. J Vac Sci Technol, 1975, 12(1): 358-360.
- [8] Zhao G Q, Wu S M, Ren Y H, et al. Determination of the concentrations of tritium and helium in tranium tritide targets [J]. Nucl Instrum Methods, 1986, B17: 56-61
- [9] Horst Liskien, Arno Paulsen. Neutron production cross sections and energies for the reactions  $T(p, n)^{3}$ He,  $D(d, n)^{3}$ He and  $T(d, n)^{4}$ He[J]. Nuclear Data Tables, 1973, 11: 569–619
- [10] Ziegler Jamse F. SRIM 2003[J]. Nucl Instru and Meth B, 2004 (219-220): 1027-1036.
- [11] Malbrough D J, Brice D K, Cowgill D F, et al. Deuteron stopping cross sections in transition metal hydrides [J]. Nucl Instru and Meth B, 1987(28): 459-469.

# 厚靶 D(d,n)<sup>3</sup> He 反应加速器中子源的产额、能谱和角分布

姚泽 恩<sup>1</sup>, 杜洪 新<sup>1</sup>, 谭新 建<sup>1</sup>, 张 宇<sup>1</sup>, Tooru Kobayashi<sup>2</sup>, Gerard Bengua<sup>2</sup> (1. 兰州大学核科学与技术学院,甘肃 兰州 73000; 2. 日本京都大学反应堆研究所, 大阪 590-0494)

[摘 要] 给出一种计算氘钛厚靶 D(d, n)<sup>3</sup>He 反应加速器中子源的产额、能谱和角分布的方法,并发展了一个计算机模拟程序,程序能够计算氘束流能量小于 1.0 MeV 的中子源的产额、能谱和角分布.计算时使用推荐的 D(d, n)<sup>3</sup>He 反应截面数据和来 自 SRIM – 2003 程序的氘在氘钛靶中的阻止本领数据.给出一些典型计算结果,包括中子积分产额、中子能谱和角分布. [关键词] D(d, n)<sup>3</sup>He 反应; TiDx 厚靶;中子产额;中子能谱;中子角分布

<sup>[</sup>收稿日期] 2007-07-03, [修回日期] 2007-09-20 © 1994-2010 China Academic Journal Electronic Publishing House. All rights reserved. http://www.cnki.net